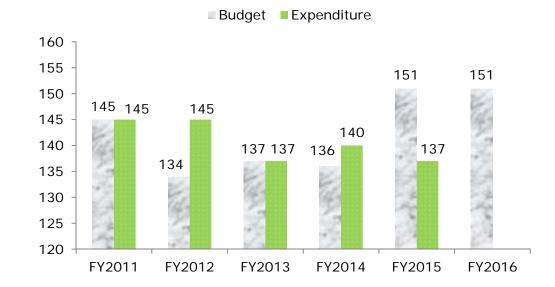


# DC Department of Corrections Facts and Figures

#### DC Department of Corrections Operating Budget and Net Expenditure




The Department of Corrections provides housing, security, and inmate services at the DOC facilities for some inmates under Federal jurisdiction and is reimbursed for such services.

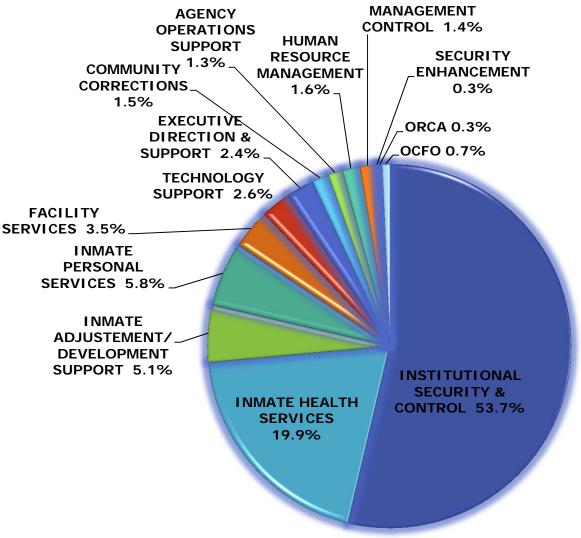
FY 2016 data reflects proposed budget. Budget information and narratives can be accessed at: http://cfo.dc.gov



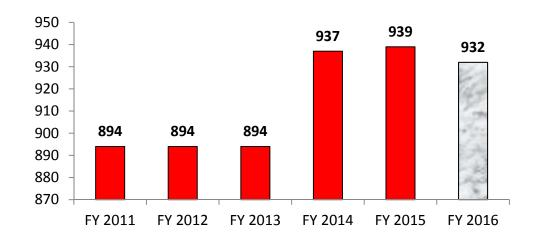
District of Columbia Department of Corrections



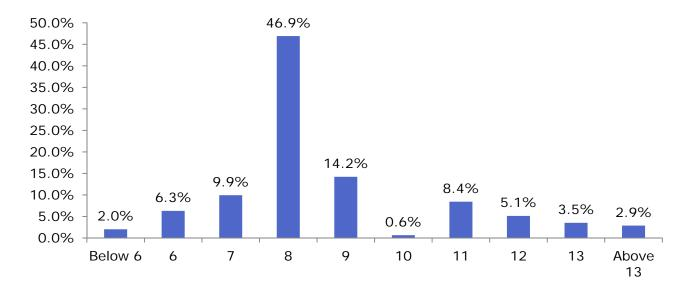





#### **Department Of Corrections Full Time Employees**



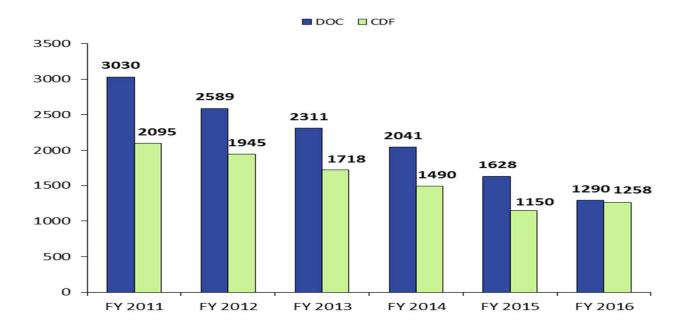
#### FY 2016 FTE Distribution by Grade






#### **Average Daily Population by Fiscal Year**

#### DC Department of Corrections (DOC) Total and Central Detention Facility (CDF)

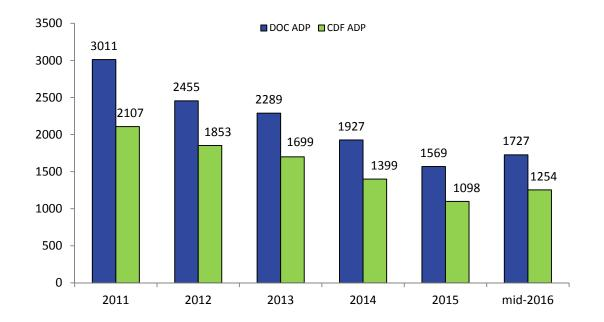


The Department of Corrections facilities include the Correctional Treatment Facility and Contract Halfway Houses in addition to the Central Detention Facility. The DOC ADP is the total inmate population at all facilities; additionally (not depicted), 73 Short Term Sentenced Felons were housed for FBOP and 40 USMS inmates for CCA under their contract with USMS Greenbelt MD in FY 2016.



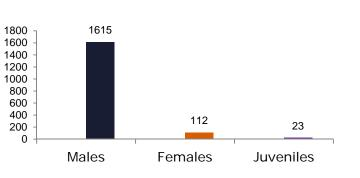
#### **Average Daily Population by Calendar Year**

#### DC Department of Corrections (DOC) Total and Central Detention Facility (CDF)



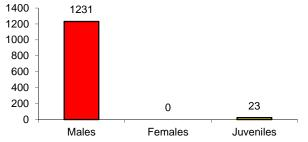
District of Columbia Department of Corrections The Department of Corrections facilities include the Correctional Treatment Facility and Contract Halfway Houses in addition to the Central Detention Facility. The DOC ADP is the total inmate population at all facilities; additionally (not depicted), 73 Short Term Sentenced Felons were housed for FBOP and 43 USMS inmates for CCA under their contract with USMS Greenbelt MD in CY 2016.

#### Average Daily Population CY 2016 by Sex and Facility



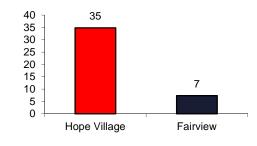
**DOC System** 

**Central Detention Facility** 

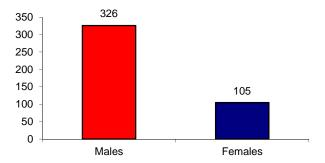


Juveniles are physically housed at the CTF but counted at the CDF.

**Contract Halfway Houses** 




**Correctional Treatment Facility** 

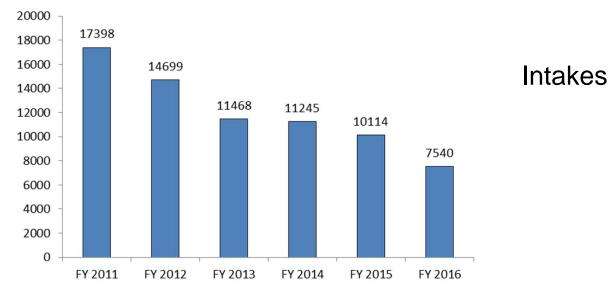




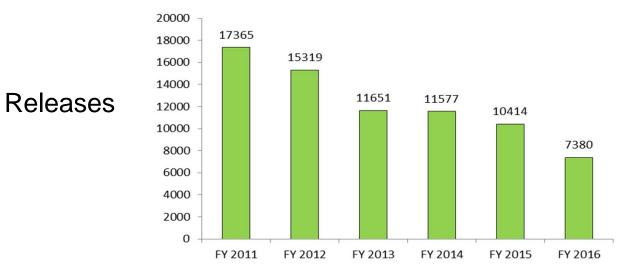
District of Columbia Department of Corrections



#### **Intakes and Releases by Fiscal Year**

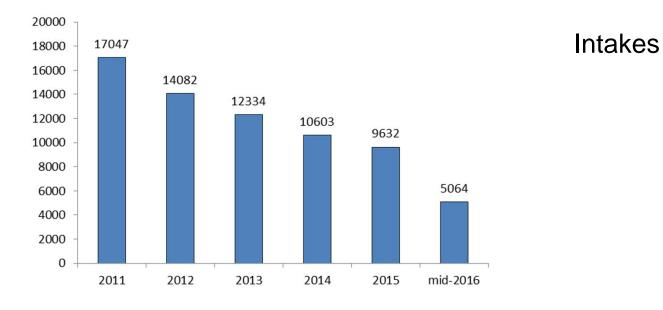


FY 2015 Intake data have been corrected by estimation because of an information system anomaly that affected the earlier reported data.

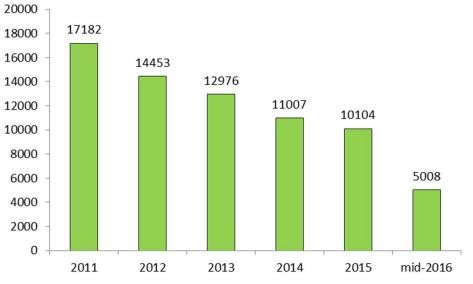




#### **Intakes and Releases by Calendar Year**



#### Releases

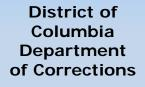


District of Columbia Department of Corrections

June 2016

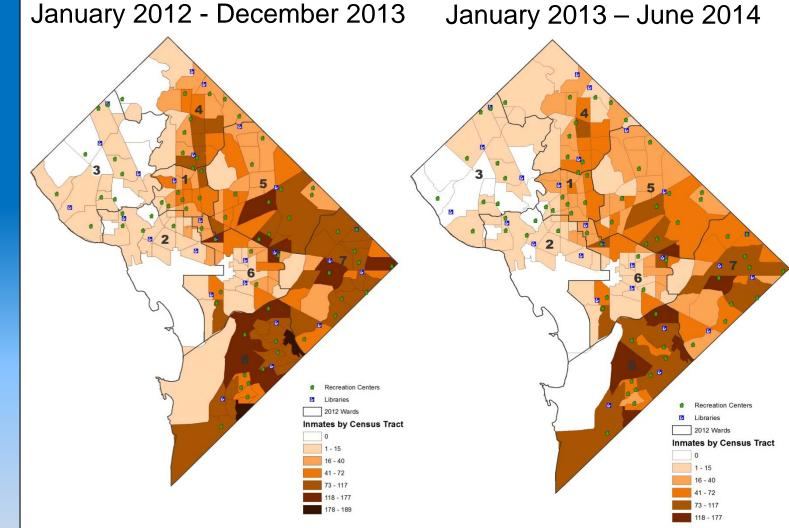
### **DC Inmates by Census Tract of Residence**



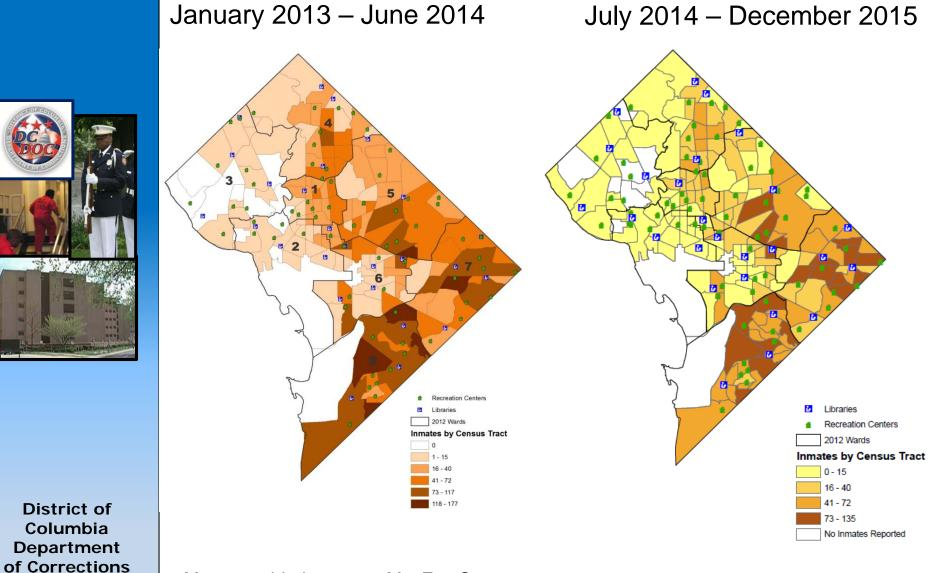




October 2014



### **DC Inmates by Census Tract of Residence**

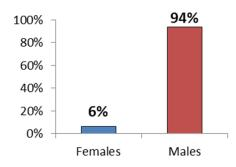


Maps provided courtesy Ms. Eva Stern, GIS Analyst OCTO/DC GIS

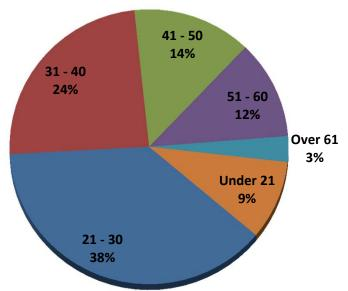


#### The median age of male inmates is 32.46 years. The median age for all DOC inmates is 32.08 years.

#### Inmates by Sex



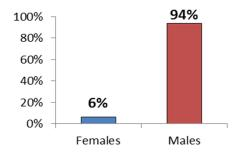
#### Age Distribution of Male Inmates



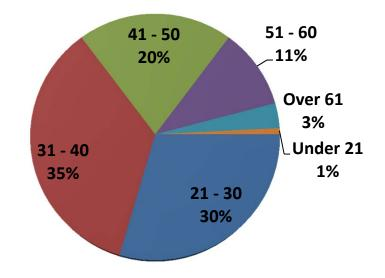


The median age of female inmates is 36.08 years.

Inmates by Sex

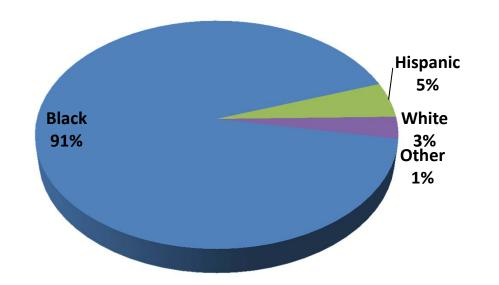


### **Age Distribution of Female Inmates**





#### **Inmate Population by Race**

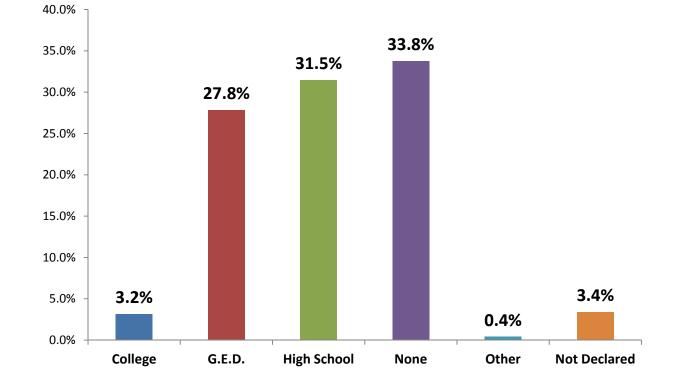


The category "Other" includes Asians, Native Americans and those who have declared their race as Other or not declared a race. Blacks are overrepresented compared to the DC population which is 49% Black. Whites, Hispanics, and Asians are under-represented compared to the DC population which is 36% White, 10.4% Hispanic, and 4% Asian. DC Population Data from www.census.gov.

#### Self Declared Education Levels for Male Inmates



District of Columbia Department of Corrections

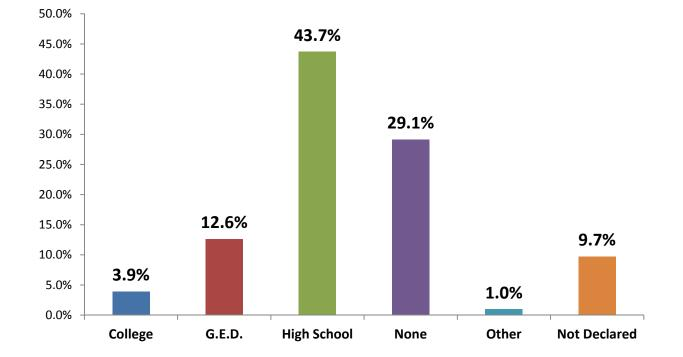


All data is self reported by male inmates in DOC custody


#### **Self Declared Education Levels for Female Inmates**



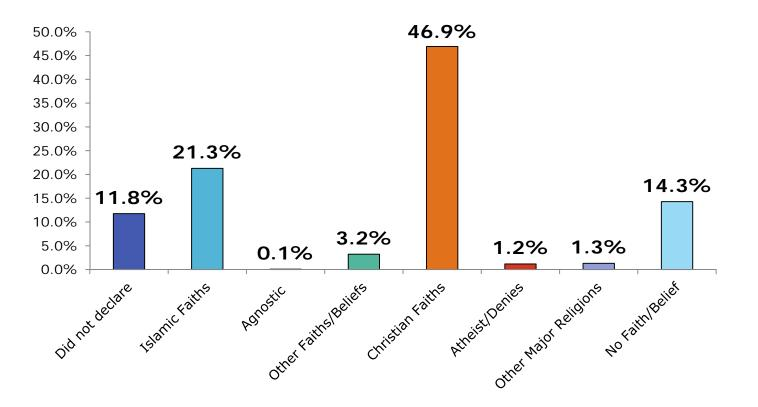
District of Columbia Department of Corrections



All data is self reported by female inmates in DOC custody



#### **Religious Affiliation of Intakes FY 2015**



All data is self reported by intakes to DOC custody between October 1, 2014 and September 30, 2015. The category "Other Major Religions" includes other faiths such as Jewish, Buddhist, Hindu and Rastafarian which occur infrequently among intakes.

September 2015

#### Percent of Male Inmates in Custody by Legal Status and Average Length of Stay in Days

823

Inmates — Average LOS

46.2%

95

SF

5.3%

301

PV

16.9%

62

WH



Overall Average LOS for all Male Inmates = 161 days

PF

13.3%

•Pretrial means at least one unresolved legal matter exists and no sentences are being served. •Sentenced indicates the inmate is serving at least one sentence.

•Felon indicates the most serious offense requiring detention is a felony.

50.0%

40.0%

30.0%

20.0%

10.0%

0.0%

•Misdemeanant indicates that the individual has no felony offenses requiring detention.

SM

236

10.2%

182

PM

81

OT

4.6%

•Parole Violator indicates an individual whose violated conditions of parole, probation or release.

•Writ/Hold individuals may have other charges (typically in transit, fugitive) requiring legal resolution. Only 4% of all inmates are detained solely on a writ.

District of Columbia Department of Corrections

June 2016

900

800

700

600

500

400

300

200

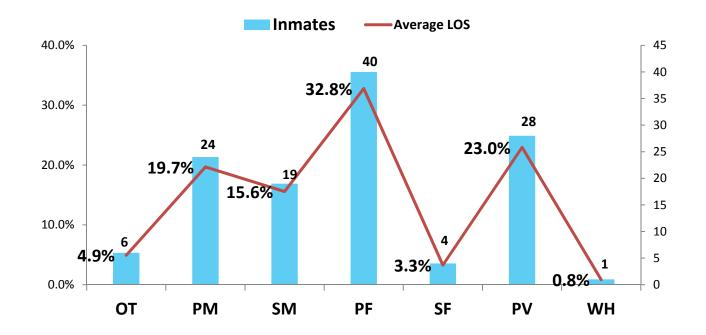
0

**3.5%**<sup>100</sup>

#### Percent of Female Inmates in Custody by Legal Status and Average Length of Stay in Days




District of Columbia Department of Corrections

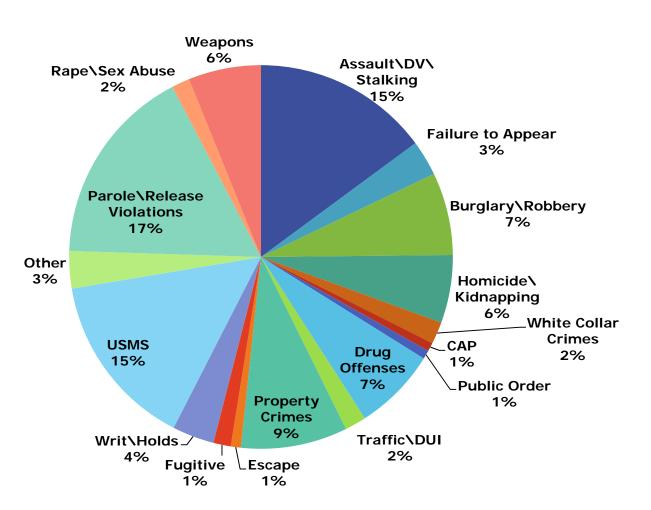


#### Overall Average LOS for all Female Inmates = 80 days

•Pretrial means at least one unresolved legal matter exists and no sentences are being served. •Sentenced indicates the inmate is serving at least one sentence. •Felon indicates the most serious offense requiring detention is a felony. •Misdemeanant indicates that the individual has no felony offenses requiring detention. •Parole Violator indicates an individual whose violated conditions of parole, probation or release. •Writ/Hold individuals may have other charges (typically in transit, fugitive) requiring legal resolution. Only 4% of all inmates are detained solely on a writ. June 2016



#### Offenses by Most Serious Active Charge Male Inmates

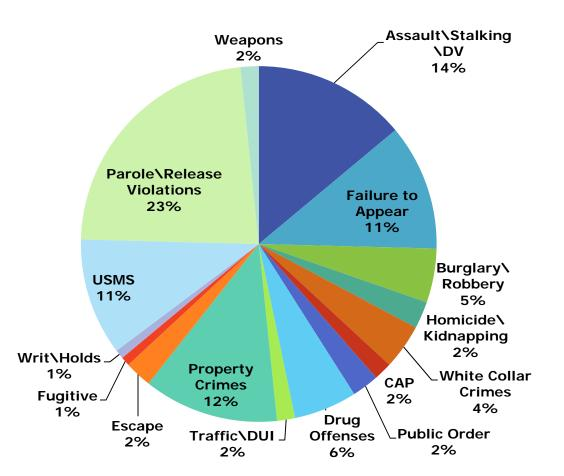


Approximately 35% of male inmates are incarcerated on violent or dangerous offenses (per DC Code 22 Section 4501).

#### **Offenses by Most Serious Active Charge for Females**

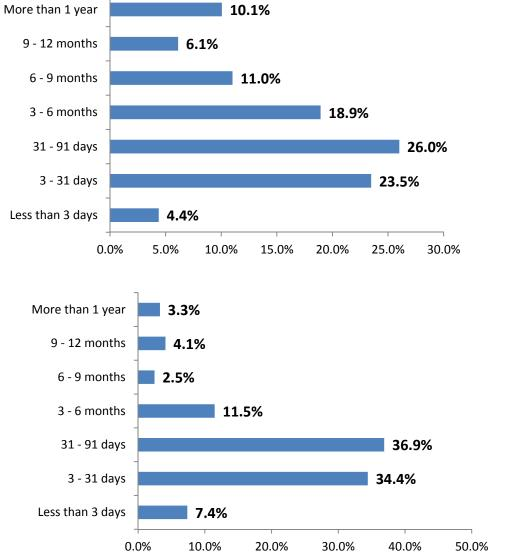


District of Columbia Department of Corrections



Approximately 23% of female inmates are incarcerated on violent or dangerous offenses (per DC Code 22 Section 4501)





#### Length of Stay Distribution for Inmates in Custody

#### **Male Inmates**

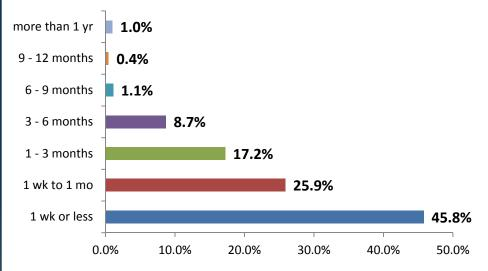
The median LOS for males in custody is 80.54 days.

#### **Female Inmates**

The median LOS for females in custody is 44.19 days.



## FY 2016 Releases by Length of Stay

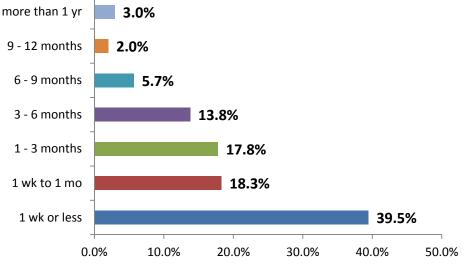


#### **Female Inmates**

The median length of stay for released female inmates in FY 2016 was 11 days; 71.6 % of female inmates released stayed fewer than 31 days.

### **Male Inmates**

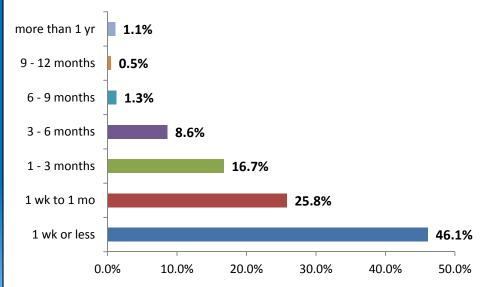
The median length of stay for released male inmates in FY 2016 was 18 days; 57.7% of male inmates released stayed fewer than 31 days.



District of Columbia Department of Corrections



### Mid-CY 2016 Releases by Length of Stay

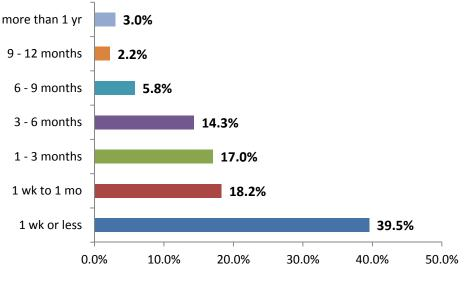


#### **Female Inmates**


The median length of stay for released female inmates for CY 2016 was 11 days; 71.9 % of female inmates released stayed fewer than 31 days.

#### **Male Inmates**

The median length of stay for released male inmates for CY 2016 was 18 days; 57.8% of males released stayed fewer than 31 days.

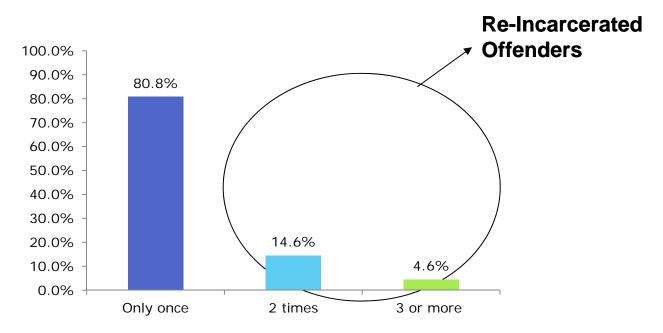


District of Columbia Department of Corrections



#### **1 Year Re-Incarceration Rate**

#### FY 2015 Releases by Frequency of Release FY 2015



The FY 2015 one year re-incarceration rate was 19% for all inmates, this is 2 % lower than the one year re-incarceration rate in FY 2014 and 2% higher than in FY 2010. Non-federal inmates who are re-incarcerated have a significantly higher incidence of mental illness, but are similar to federal offenders who are re-incarcerated in most other attributes.